



# Why Karndean?

## At Karndean, we see flooring differently.

We travel the world in our quest to bring you exceptional floors that inspire and delight. From the ancient forests of Europe, to the remote Australian outback and beyond, we seek out expressive and intriguing forms in the natural world to influence our unique floor designs. By combining these original features with cutting edge design, we create simply beautiful floors that you'll love for a lifetime.





## From our home

It all began in 1973 when a former flooring installer created a small family business from his family home.

With the belief that luxury vinyl flooring shouldn't just be practical, it needed to be beautiful as well, Karndean was formed. The team set out to travel the world, seeking inspiration from natural materials for what now are the most realistic luxury vinyl flooring products on the market.

The Karndean team worked out of that house for several years with the family's trusty dog, Smokey, the Great Dane who is still present on Karndean's logo today. For the family and Karndean's early employees — many who are still working with us today — these years bring back many fond memories.

Now stretching across the globe, beyond the walls of the original house, the Karndean family and employees continue to move forward with the same passion to deliver beautiful, innovative designs for your home.





Designing your home can be overwhelming. There are many elements that must fit together, from furniture to flooring, to fixtures and everything in between. Where to begin?

We begin a new design with an inspiration, and we are most inspired by nature. What's your design motivation? Is it aesthetic, such as a throw pillow or the perfect paint chip? Or is it lifestyle, a place where you can dance in your pajamas and your babies (both two- and four-legged) can roll around and play?

No matter what drives you, Karndean was created with your needs in mind. We see flooring differently and by combining our original features with cutting edge design, you can create a simply beautiful floor that you will love for a lifetime.


Our simple method will help you navigate the selection process and design your perfect floor, taking you beyond picking a colour and measuring the room. Let's get started!



KARNDEAN REAL HOMES
Meet Marcos and Lotta
and find out their inspiration

Scan this QR Code or visit karndean.com/marcosandlotta







## Mark it up

## YOUR DESIGN BLUEPRINT

This book is yours to sketch, doodle, draw and plan. Chock-full of content to help inspire your design journey, take full advantage and get creative.

## Try our digital tools

## GO MOBILE

Use our digital tools to help you choose your floor and visualize it in your space. Meet current Karndean customers and read their testimonials. Discover how Karndean will work for you.

## Take it offline

### **VISIT US**

The Karndean design team is ready to work with you. Visit karndean.com and enter your postal code to find your local retailer. Bring this book with you and let's put your dream floor renovation into action.

There is more to this book. Keep an eye out for QR Codes that link to tools, videos and more.



## Your Home, Your Design, Your Choice Browse our designs Start online by filtering the designs you like by colour, size, format and more. Floorstyle Upload a picture of your home and get creative. Explore your options by changing your laying pattern, picking your paint colours, and mixing designs. Bring it to life Order a sample or visit your local retailer to see the product details and texture. Floorstyle allows you to design your space, your way Start from your sofa can this QR Code or visit karndean.com/floorsty



Visit your retailer



Scan this QR Code or visit karndean.com/findaretailer

# Visualize your space


## Looking for inspiration but unsure where to start?

Try our interactive room viewer, Floorstyle, a revolutionary digital tool that provides not only room inspiration, but a realistic view of just how beautiful Karndean floors can look in your space.

Whether you're looking for wood or stone flooring, simply upload your own photo or choose one of our pre-set room images and immediately begin designing. Once you've decided on your favourite design, you can order samples, save your work, or print and share it with your retailer.

Try it today on your computer, tablet or mobile phone.







Featuring our K-Wave<sup>™</sup> friction grip backing that holds the product in place, Karndean LooseLay creates a strong bond to the subfloor using a combination of weight and friction, with minimal adhesive.

Perfect for temporary and permanent use, Karndean LooseLay is ideal if you are interested in changing out the floor frequently or reducing noise transfer to rooms below. In addition, it's quick and easy to install, and can be laid over most existing hard floors.



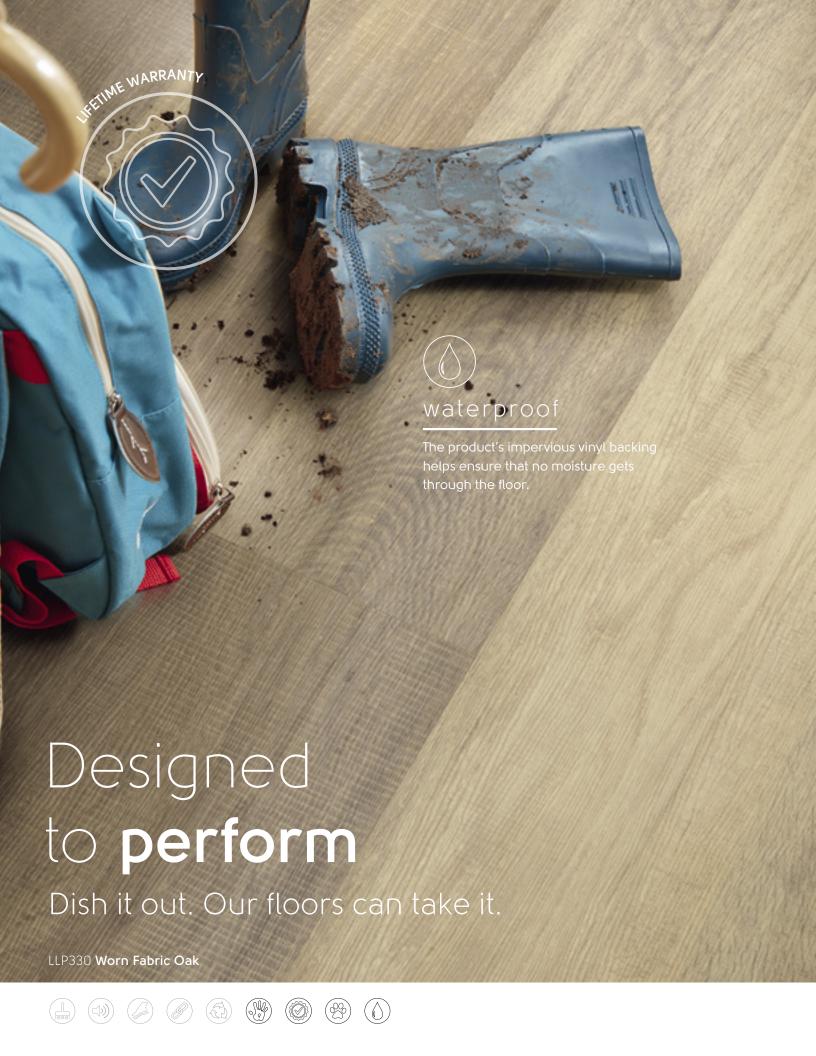




#### Scan this QR Code or visit karndean.com

## our products Karndean Collections

This book is dedicated to the Karndean LooseLay collection. Check out our other product offerings online or request a brochure.















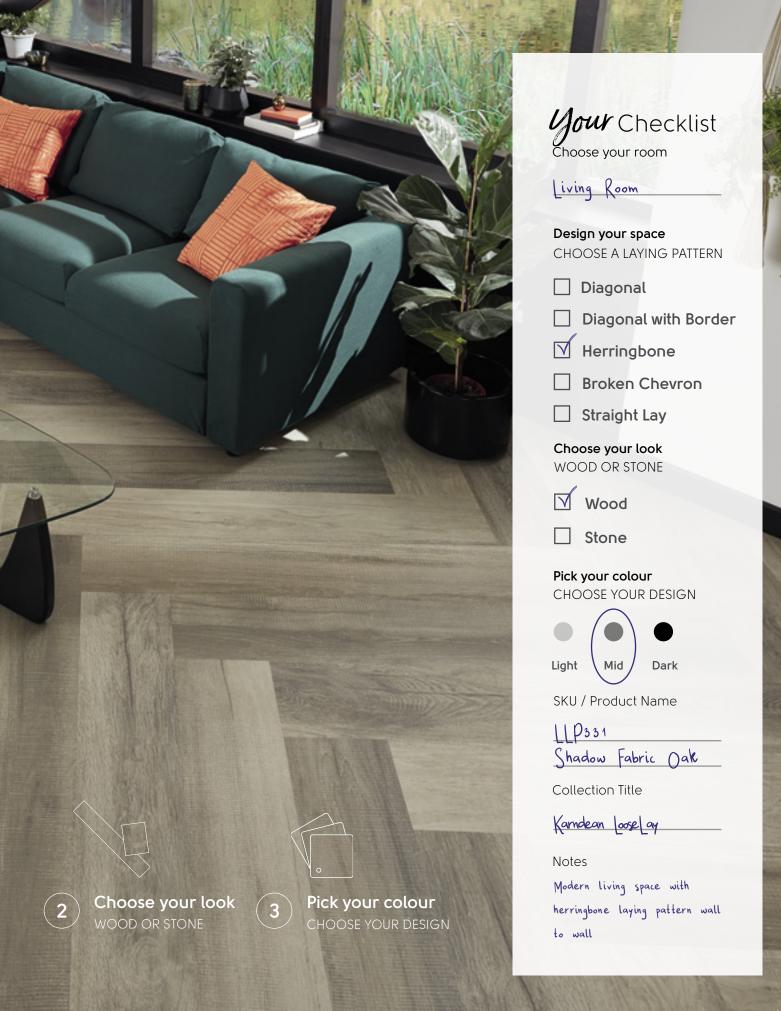




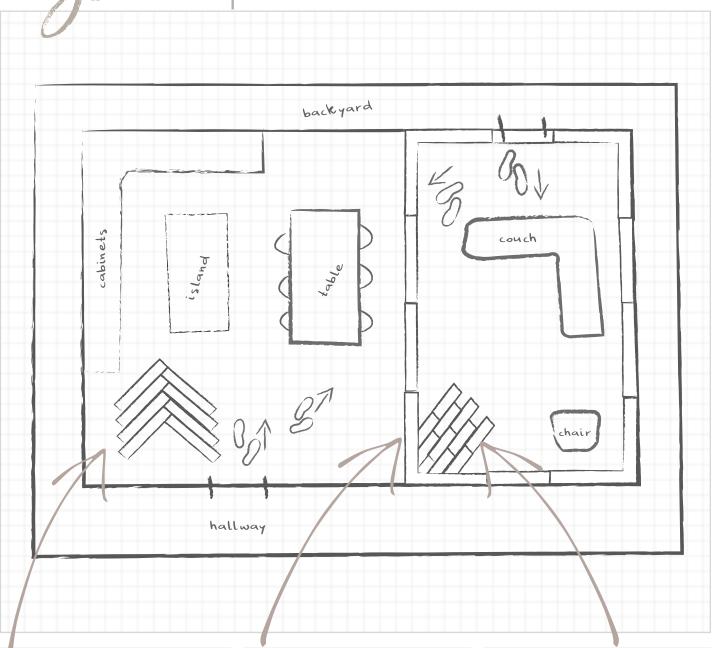
# Creating your perfect floor

It's not just the floor you choose but the direction you lay it that makes a lasting impression.





# Design your space



## **HERRINGBONE WOOD**

For this space we chose to lay the floor in a herringbone pattern.
As you can, see the planks are pointing both into the kitchen and towards the living room.
This helps to draw guests into the room in both potential directions of travel.

## **BORDER**

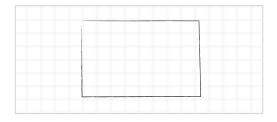
Knowing that we are not updating the adjoining rooms or hallways, and wanting to create separation from the kitchen to the living area, we added a border to frame the room. A plank border helps to zone each area and frame the newly renovated room.

## PLANKS ON A 45°

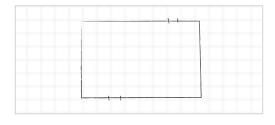
We chose to lay the planks on a 45 degree angle as we knew people would be travelling into the living room, both from the kitchen and the back door. No matter your entry point, you are still being drawn into the room.

## Karndean Process


What's the shape of your space?




Where are the entry points?



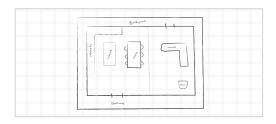
How do you enter the room?



Are you updating rooms around it?



Is there any furniture that you're keeping in the renovation?



## Laying Patterns

Remember to ask yourself questions like: is it an open area? How will the flooring transition from one room to another? To pattern, or not to pattern?

## WOOD PLANKS





Herringbone

Straight Lay





Diagonal

Diagonal with Border





Broken Chevron

Striped 2-Colour

## STONE TILES





Brick Lay

Stacked





Herringbone

Diagonal

# Design your Space Now It's Your Turn. Jot Down Any Inspiration.

Choose your room  Design your space CHOOSE A LAYING PATTERN Diagonal Diagonal with Border Herringbone Broken Chevron Straight Lay  Choose your look WOOD OR STONE Wood Stone Pick your colour CHOOSE YOUR DESIGN  Light Mid Dark SKU / Product Name  Collection Title  Notes  Get social with us We want to know about your design journey and help you along the way We want to know about your design journey and help you along the way	<b>Your</b> Checklist
CHOOSE A LAYING PATTERN    Diagonal     Diagonal with Border     Herringbone     Broken Chevron     Straight Lay    Choose your look     WOOD OR STONE     Wood     Stone     Pick your colour     CHOOSE YOUR DESIGN     Ught Mid Dark     SKU / Product Name     Collection Title     Notes     Get social with us     We want to know about your design     June of the way and help you along the way in the way and help you along the way in the way and help you along the way in the way and help you along the way in the way and help you along the way in the way and help you along the way in the way and help you along the way in the way and help you along the way in the way and help you along the way in the way and help you along the way in the way and help you along the way in the way and help you along the way in the way and help you along the way in the way and help you along the way in the way and help you along the way in the way in the way in the way and help you along the way in t	Choose your room
□ Diagonal with Border □ Herringbone □ Broken Chevron □ Straight Lay  Choose your look WOOD OR STONE □ Wood □ Stone Pick your colour CHOOSE YOUR DESIGN  ■ ■ ■ ■ ■ ■ ■ ■ ■ ■ ■ ■ ■ ■ ■ ■ ■ ■ ■	
Herringbone   Broken Chevron   Straight Lay  Choose your look WOOD OR STONE   Wood   Stone   Pick your colour CHOOSE YOUR DESIGN  Light Mid Dark  SKU / Product Name  Collection Title  Notes  Get social with us We want to know about your design journey and help you along the way	Diagonal
Herringbone   Broken Chevron   Broken Chevron   Straight Lay	☐ Diagonal with Border
Broken Chevron Straight Lay  Choose your look WOOD OR STONE Wood Stone Pick your colour CHOOSE YOUR DESIGN  Light Mid Dark  SKU / Product Name  Collection Title  Notes  Get social with us We want to know about your design journey and help you along the were	
Choose your look WOOD OR STONE  Wood  Stone  Pick your colour CHOOSE YOUR DESIGN  Light Mid Dark  SKU / Product Name  Collection Title  Notes  Get social with us We want to know about your design journey and help you along the wa	
WOOD OR STONE  Wood  Stone  Pick your colour CHOOSE YOUR DESIGN  Light Mid Dark  SKU / Product Name  Collection Titte  Notes  Get social with us We want to know about your design journey and help you along the wa	_
Stone  Pick your colour CHOOSE YOUR DESIGN  Light Mid Dark  SKU / Product Name  Collection Title  Notes  Get social with us  We want to know about your design journey and help you along the way	
Stone  Pick your colour CHOOSE YOUR DESIGN  Light Mid Dark  SKU / Product Name  Collection Title  Notes  Get social with us  We want to know about your design journey and help you along the way	☐ Wood
Pick your colour CHOOSE YOUR DESIGN  Light Mid Dark SKU / Product Name  Collection Title  Notes  Get social with us We want to know about your design journey and help you along the way	
SKU / Product Name  Collection Title  Notes  Get social with us  We want to know about your design journey and help you along the wa	Pick your colour
SKU / Product Name  Collection Title  Notes  Get social with us  We want to know about your design journey and help you along the wa	
SKU / Product Name  Collection Title  Notes  Get social with us  We want to know about your design journey and help you along the wa	Light Mid Dark
Notes  Get social with us  We want to know about your design journey and help you along the wa	
Get social with us  We want to know about your design journey and help you along the wa	Collection Title
Get social with us  We want to know about your design journey and help you along the wa	Notes Notes
We want to know about your design journey and help you along the war	
We want to know about your design journey and help you along the war	
= 11/1 N## /m/2r04020 c2024	We want to know about your design









LLP336 **Distressed American Pine** 

## BEHIND THE DESIGN

## American Pine

Our American Pines were developed from a barn in Pennsylvania's Allegheny Mountain region. These barns were used for drying tobacco in the late 1800's and early 1900's, inspiring the colouring and the aged character of our design. Uneven wear in the original varnish created Mottling Marks.



Scan this QR Code or visit karndean.com/looselayresidential







Tino

LLT208 20" x 24"



**Seattle**LLT214 20" x 24"



Colorado

LLT201 20" x 24"



Ontario

LLT218 20" x 24"



Champagne Oak

LLP310 59" x 10"



Worn Fabric Oak

LLP330 59" x 10"



Vermont

LLT217 20" x 24"



Taupe Oak

LLP309 59" x 10"



Dakota

LLT212 20" x 24"



Distressed American Pine

LLP336 59" x 10"


## Karndean LooseLay in your home



Capri LLT209










Pearl Oak

LLP306 59" x 10"



20" x 24"

Weathered Heart Pine LLP304 59" x 10"



French Grey Oak

LLP308 59" x 10"



Shadow Fabric Oak 59" x 10" LLP331




Lemon Spotted Gum

59" x 10"



**Neutral Oak** 

LLP307 59" x 10"



Urban Fabric Oak

LLP332 59" x 10"



Reclaimed Heart Pine LLP305 59" x 10"

Weathered American Pine

LLP335 59" x 10"



Twilight Oak

LLP301 59" x 10"



Raven Oak

LLP302 59" x 10"



Character Walnut LLP315 59" x 10"



**Antique Heart Pine** LLP303 59" x 10"



Montana

LLT203 20" x 24" MID

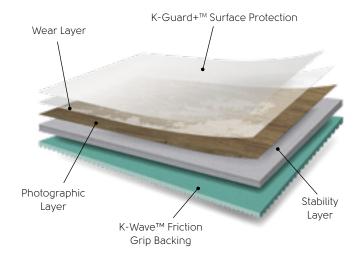
LIGHT

DARK

# Formats Explained

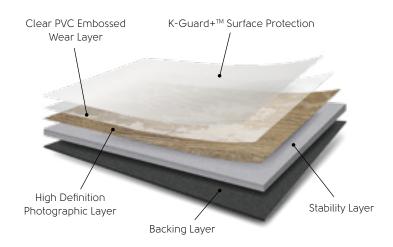
### KARNDEAN LOOSELAY

Featuring our K-Wave<sup>TM</sup> friction grip backing that holds the product in place, Karndean LooseLay creates a strong bond to the subfloor using a combination of weight and friction, with minimal adhesive. Perfect for temporary and permanent use, Karndean LooseLay is ideal if you are interested in changing out the floor frequently or reducing noise transfer to rooms below. In addition, it's quick and easy to install and can be laid over most existing hard floors. This brochure is dedicated to the Karndean LooseLay collection. For more design options browse our additional product formats below.



#### KARNDEAN GLUEDOWN

Our gluedown floors not only look authentic but allow for the most customization. From the distinctive texture of handscraped hickory to the intricate patterns of quarried stone, each floor mimics its natural counterpart. Gluedown floors can be installed in multiple laying patterns and be paired with design features that allow for personalization, so your individual style can shine through. Learn more in our Gluedown Brochure.



#### KARNDEAN RIGID CORE

Rigid core is a type of floating floor that clicks and locks into place, no adhesive necessary. Rigid core can be installed over most existing hard floors, meaning less upheaval in your home during installation. An ideal alternative to laminate and engineered hardwood floors, rigid core offers the same realistic look, but with the durability and waterproof qualities of luxury vinyl. Learn more in our Rigid Core Brochure.



# Next Steps

## Find your nearest retailer

Shop local and get expert advice at our Karndean retailers. Simply enter your postal code on Karndean.com to find your local Karndean retailer.

karndean.com/findaretailer



## Order samples

Designed to help you pick which product is right for you. Order free 4" x 4" samples online right to your home.

karndean.com/samples



Saw a swatch of a colour you like? Want to see what it looks like in a home? Simply email us the colours you like and we will send you photos of your favourite designs.

info@karndeancanada.ca



Become a designer yourself with our interactive digital tool Floorstyle. Upload a photo of your space then sort through designs, compare looks and play with laying patterns.

karndean.com/floorstyle

## Connect with us

We are constantly updating with new designs and innovations, so stay up to date by following us online. Share and connect with us through social media, so we can see your Karndean renovations.







@karndean\_canada

#### **DISCLAIMER**

Colour & Pattern Reproduction

All our products are inspired by things we have seen in nature. Just as variation in both colour and detail are part of the beauty of nature so too are some of our designs. This means that with some of our products you will see natural variation when your floor is laid.

We are continually developing new ideas and improving on our existing designs. This does mean that sometimes products are withdrawn on short notice.

Karndean Designflooring owns all its designs and are protected by copyright.









#### Contact us...

Karndean Designflooring Canada

Call: 866-819-6825

Email: info@karndeancanada.ca

\*Calls may be recorded for training and quality purposes. Front cover: LLP336 Distressed American Pine

Back cover: LLP317 Lemon Spotted Gum

3250 Harvester Road, Unit 3 Burlington, ON L7N 3W9





# I think I found my home

Karndean Designflooring Canadian Showroom 3250 Harvester Road, Unit 3 Burlington, ON L7N 3W9 info@karndeancanada.ca 1-866-819-6825

